

THE WHITE HOUSE WASHINGTON

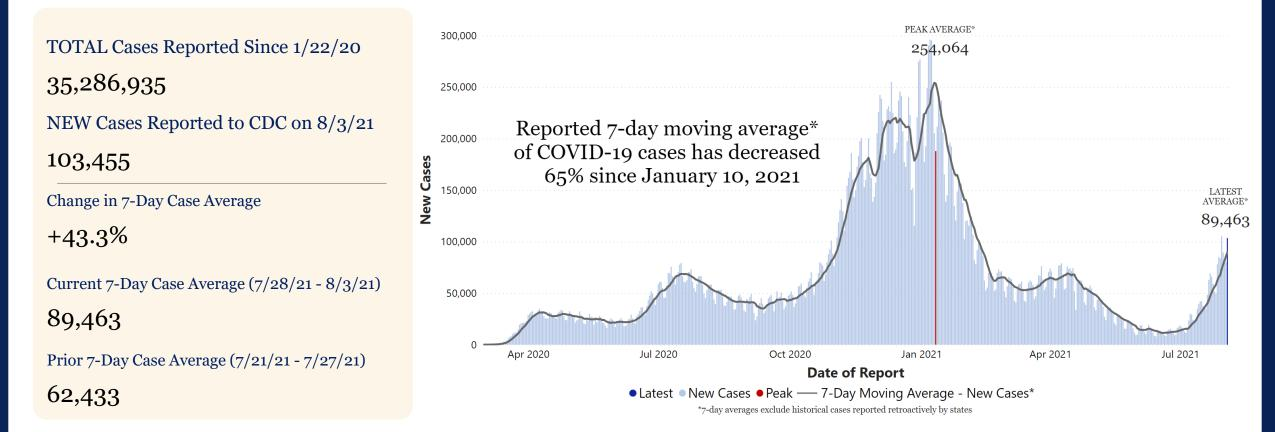
COVID-19 Press Briefing

August 5, 2021



Daily Change in COVID-19 Cases, US

January 22, 2020 – August 3, 2021





New Admissions of Patients with Confirmed COVID-19, US

August 1, 2020 – August 2, 2021

Patients Currently Hospitalized with COVID on 8/2/21

48,929

New Admissions on 8/2/21

7,673

Peak in New Admissions (1/5/21)

17,963

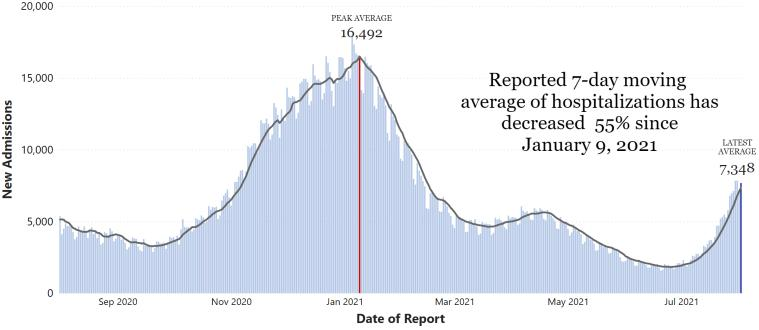
Change in 7-Day Average of New Admissions

+41.1%

```
Current 7-Day Average of New Admissions (7/27/21 - 8/2/21)
```

7,348

Prior 7-Day Average of New Admissions (7/20/21 - 7/26/21) 5,207



• Latest • New Admissions • Peak — 7-Day Moving Average - New Admissions



Daily Change in COVID-19 Deaths, US

January 22, 2020 – August 3, 2021

TOTAL Deaths Reported Since 1/22/2020 612,386

NEW Deaths Reported to CDC on 8/3/21 614

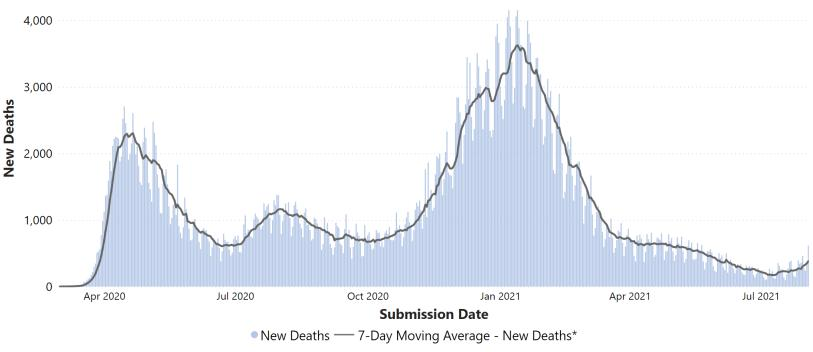
Change in 7-Day Death Average

+39.3%

Current 7-Day Death Average (7/28/21 - 8/3/21) 381

Prior 7-Day Death Average (7/21/21 - 7/27/21)

274 Forecasted Total Deaths by 8/28/21 624,000 to 642,000



 $^{*7}\mbox{-}day$ averages exclude historical cases reported retroactively by states

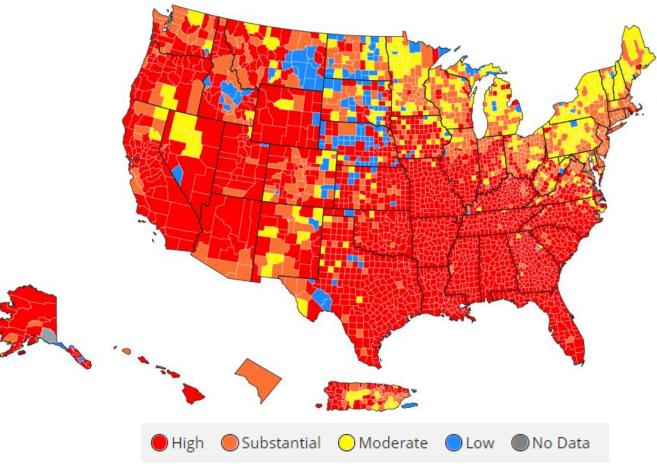


Map of Community Transmission in the United States

As of Monday, August 2, 2021



in the country have substantial or high transmission







THE WHITE HOUSE WASHINGTON

